



# ...The Newsletter of The PCOS Society of India

- Welcoming New Members
- Expert Modules
  Page 02
- Editorial
  - Dr. Duru ShahPage 03
- **Events & Updates...**

International Programs

International Webinars:"Hormonal Dysfunction in PCOS"Page 04

### **National Programs**

- Webinar: "Advances in Infertility Management in PCOS"
- "Conquer PCOS" –A Patient Awareness ProgramPage 05

### Scientific Articles

- Why is Letrozole a preferred ovulogen in PCOS?
  - Dr. Gautam Khastgir
  - Dr. Mayoukh Kumar Chakraborty
    Page 06
- Is Progesterone effective in preventing Preterm Labour in multiple pregnancies after assisted reproduction?
  - Dr. Asha Baxi
  - Dr. Sonam Baxi Page 08
- Validated Screening Tools for assessing Emotional Wellbeing in PCOS Patients
   Page 09

- Upcoming Events
- Online ISGRE CoursePage 10
- 2020 Annual PCOS Conference Page 11-12
- Quiz
  Page 07

### Welcoming....

### **Our New Patron Members**





Dr. Aruna Dharmaraj



Dr. Neelam Nalini



Dr. Prerna Rajeev Shinde



Dr. Rabi Narayan Satapathy



Dr. Subhransu Pattnaik

### **Our New Life Members**

Dr. Abha Gupta Dr. Anisha Jayesh Zaveri

Dr. Anita Rath

Dr. Anusha Kamath

Dr. Aruna Kurdukar

Dr. Bijeta M.

Dr. Biswajit Mahapatra

Dr. C. S. Swathi Yohithaa

Dr. Cheriyl Sukumaran

Dr. Devi P.

Dr. Dhanji C. Ladumor

Dr. Dhivya Chandrasekaran

Dr. Gagan Lata

Dr. Geetha R.

Dr. Harpreet Kaur

Dr. Indira H.

Dr. Jayanta Chakraborty

Dr. Kala Vasishta

Dr. Kavita Gadekar

Dr. Kiran Guglani

Dr. M Chamundeeswari

Dr. Manjusha Saladi

Dr. Maulik Mori

Dr. Munira Zakir

Dr. Padmavathy S. Menon

Dr. Padmini Tutika

Dr. Phool Chand Yadav

Dr. Pooja Keshri

Dr. Pratima Himanshu Anjaria

Dr. R. Kalaiselvi

Dr. Rajesh Chandrakany Soni

Dr. Renuka Lalitha naga Ramaraju

Dr. Rupali Pavaskar

Dr. Sachin Patil

Dr. Sandhya Saharan

Dr. Saraswathi A. K.

Dr. Satish Tibrewala

Dr. Satvam Pancholi

Dr. Shabnam K. M.

Dr. Shakuntala P. N.

Dr. Sheetal Naik

Dr. Shirisha D.

Dr. Shraddha Ishwar Chaudhari

Dr. Shweta Agrawal

Dr. Snehal Patil

Dr. Subhadeep Basak

Dr. Sudeep Kumar

Dr. Sudeepthi Nalisetty

Dr. Umamaheswari Hullathy Dharuman

Dr. Vidhu Modgil

Dr. Vindhyashree Shivaraju

Dr. Vineela Kosuru

Dr. Vranda Vashistha

Dr. Zia Safi Mehdi

Brought to you by





**EXcellence in PCOS & Expertise** in Reproductive Technology

### 6 Modules handcrafted by Dr. Duru Shah & Dr. Madhuri Patil

- Multiple choice Q & A after completion of each Module
- Score 70% to get to the next Module
- Certificate on completion of all 6 Modules with 70% marks
- PCOS Society membership mandatory for certificate, though content is open to all
- On receiving the Certificate, you are eligible for the "Online Quiz" to be held in June 2020
- Winners of "Online Quiz" get an opportunity to participate in the "Live Quiz" at the Annual conference in August 2020

For Registration click on below link

https://pcosindia.org/member\_registration.php

### **Certification only for PCOS Society Members**

Email: thepcossociety@gmail.com | Website: pcosindia.org For further queries contact us on +91 98332 25280 / +91 98192 19787

Supported through an educational grant Sun Pharma



### **Editorial**



Dr. Duru Shah
MD, FRCOG, FCPS, FICS, FICOG, FICMCH, DGO, DFP
Director, Gynaecworld
The Center for Women's Fertility & Health, Mumbai
President, The PCOS Society, India
Chief Editor, Pandora

Dear Friends,

The year began on a sad note when the **PCOS Society of India lost its dynamic Vice-President Dr. Rekha Sheth** to cancer on 30.01.2020. She fought it very bravely and smilingly till the end. Rekha was an academician, the pioneer of cosmetic dermatology in India, besides being a dear friend! We will miss her!

We have all been facing probably one of the worst epidemics of our time and maybe losing our near and dear ones. All of us are home bound and going through various emotions of frustration of being forced to slow down, happiness that we can spend time with our loved ones which we had always craved for, and depression when we are left alone in our homes or stranded somewhere in another city or country! Let's pray for all to be safe and healthy, especially our doctors, nurses and other health workers who are at the frontline doing their best for all those who are affected.

On a happier note, I am glad to inform you that **over the last 4 years** our Society has **developed stability** and credibility. During these years, it was managed by the **Executive Committee** and we have now **appointed a Managing Committee of 16 members** from all over the country. We are confident that this high powered Committee which, was appointed on **1st April 2020**, will **help our membership and our academic activities rise manifold!** The list of the Members of our Executive Committee and Managing Committee appear in the column on the left of this Editorial Page. I would like to congratulate them and look forward to their commitment and dedication to the subject of PCOS.

Over the years, our academic activities have been very much appreciated, encouraging us to plan many more this year. We have an array of activities this year! Besides our **Annual Conference** which will be held between **7**th-**9**th of **August 2020 in Bengaluru**, we have the "**Online Expert Course**" our Live Course on the "**Art of ART in PCOS**", a "**National Online Quiz**" followed by a **Live Quiz** with the toppers during the Annual Conference. And the top winners will have amazing prizes! Besides our academic programs, this year we have initiated reaching out to our PCOS patients through the "**Conquer PCOS**" program. (Details of all programs are available on the website https://www.pcosindia.org/)

We have one more good news to share! The Society has **appointed a Manager**, Mrs. Pinali Goliya for the administrative work of the Society and she will be available for all queries on pinali.thepcossociety@gmail.com

Look forward to meeting you all soon, watch out for all our programs on https://www.pcosindia.org/. We will also be sending out all updates on our "PCOS Society Whatsapp Groups". All Members of the PCOS Society of India, are privileged to be on our "Special Information Channel" through "Whatsapp".

With warm regards,



Founder President,
The PCOS Society of India

### **Executive Committee**

Dr. Duru Shah Founder President

Dr. Shashank Joshi Late Dr. Rekha Sheth Vice Presidents

Dr. Piya Thakkar Honorary Secretary

Dr. Sangeeta Agrawal Joint Honorary Secretary

Dr. Uday Thanawala Honorary Treasurer

Dr. Madhuri Patil
Scientific Co-ordinator

### **Managing Committee**

Dr. Gulrez Tyebkhan

Dr. Kanthi Bansal

Dr. Lipika Moharana

Dr. Mirudhubashini Govindarajan

Dr. Nirja Chawla

Dr. Padma Rekha Jirge

Dr. Payal Bhargava

Dr. Ratnabali Chakravorty

Dr. Rita Bakshi

Ms. Ruby Sound

Dr. Sabahat Rasool

Dr. Sandhya Saharan

Dr. Sarita Bhalerao

Dr. Shobhana Patted

Dr. Sudhaa Sharma

Dr. Sujata Kar

### **OBITUARY**



**Dr. Rekha Sheth** (25-01-1946 To 30-01-2020)

- Vice President of The PCOS Society of India
- India's Leading Cosmetic Dermatologist
- Founder President of Cosmetic Dermatology Society India (CDSI)
- Medical Director Yuva Skin & Hair Clinic,
   Mumbai

## Email: thepcossociety@gmail.com www.pcosindia.org

Disclaimer – Published by the The PCOS SOCIETY (INDIA). Contributions to the editor are assumed intended for this publication and are subject to editorial review and acceptance. PANDORA is not responsible for articles submitted by any contributor. These contributions are presented for review and comment and not as a statement on the standard of care. All advertising material is expected to conform to ethical medical standards, acceptance does not imply endorsement by PANDORA.

### **Events & Update**

### **International Programs**

Webinars: "Hormonal Dysfunction in PCOS"

16th Jan. 2020 **PCOS & Ovulation** Induction

- Prof. Bart Fauser

I did attend the Webinar tonight and it was excellent as always - the quality of the sound and video, vast information and clinical experience of the speaker and of course Dr. Duru Shah's to the point superb moderation!!

– **Dr. Ratna Vijay** (Bengaluru)

Webinar was informative.

– Dr. Bhairavi Joshi (Ahmedabad)

Thoroughly enjoyed the webinar. Thank you so much.

Dr. Mini Nampoorthi (Mumbai)

It was a really nice and informative talk by Prof. Bart Fauser on 16th Jan. I have gone through it, he has explained about pcos and ovulation induction for young gynaecologists who practice infertility, they must know all these practical things.Thanks to Dr. Duru Shah.

- Dr. Priti Sahay (Jharkhand)

**WEBINARS ON** HORMONAL **IN PCOS**"

**CLINICAL SCENARIOS** 

Time: 8 to 9 pm Indian Standard Time

Programme

16<sup>th</sup> Jan. 2020

**PCOS & Ovulation** Induction

- Prof. Bart Fauser

12<sup>th</sup> Feb. 2020

Abnormal Uterine Bleeding in PCOS

- Prof. Nicholas Panay

### Our Eminent Speakers

#### Professor Bart Fauser

Prof. Fauser is Professor of Reproductive Medicine at the University of Utrecht, a world leader in reproductive medicine.



#### Professor Nick Panay

Prof. Nick Panay is a Consultant Gynaecologist with a Special Interest in Reproductive Medicine and Surgery, Menopause, PMS, contraception and gynaecological endocrinology.

Each speaker will deliver a 30 mins Talk followed by 30 mins of Interactive session



Prof. Duru Shah

Supported by: Emcure Pharmaceuticals

12th Feb. 2020 **Abnormal Uterine** Bleeding in PCOS

- Prof. Nicholas Panay

Very useful, informative, dealt with day to day problems. Thank you.

- Dr Shashwati Haldar (Kolkatta)

Good. Your Q & A was excellent covering real life case scenarios.

- Dr. Swati Lad (Maharashtra)

Excellent, Very informative. Thank you.

- Dr. Roza Olyai (Gwalior)

Pretty good, well versed with the subject line.

- Dr. Biswajit A. (Maharashtra)

Very nice effort and very informative. More sessions should be organised.

 Dr Anchal Gupta (Uttar Pradesh)



### **National Programs**

### Webinar: "Advances in Infertility Management in PCOS"



### "Conquer PCOS" - A Patient Awareness Program

We know that PCOS is not easy. The sheer diagnosis itself can be daunting. In order to help spread awareness and get more women diagnosed with PCOS, the PCOS Society of India in collaboration with Metropolis Healthcare Ltd, have initiated an extensive awareness program for girls and women, called "Conquer PCOS".

As a part of this program, we are conducting various sessions in different Colleges and Institutions covering six major cities of the country, i.e Mumbai, Pune, Bengaluru, Delhi, Kolkata & Chennai. We have started these programs from December 2019 and so far have covered 8 sessions

with at least 10 sessions lined up in this month. Being the knowledge partner, the PCOS Society of India, has involved our members as speakers during these sessions. We thank all those who have participated in these programs which have been truly appreciated by girls and women.



Dr. Basavaraj Devarashetty, Bengaluru



Dr. Laila Dave, Mumbai



Dr. Madhuri Patil, Bengaluru



Dr. Madhushri Pandey, Mumbai



Dr. Manzer Shaikh, Mumbai



Dr. Reema Shah, Mumbai



Dr. Rita Bakshi, Delhi



Dr. Sudha Tandon, Mumbai

### Why is Letrozole a preferred ovulogen in PCOS?



Dr. Gautam Khastgir MD (Cal), FRCS (Edin), FRCOG (Lon),

Polycystic ovarian syndrome (PCOS) is common and complex metabolic disorder which affects about 9 - 18% females in the reproductive age group and nearly about 80% among women with anovulatory infertility[1]. PCOS is categorized as Group II ovulation disorders according to World Health Organization (WHO).

In women with normally functioning hypothalamicpituitary-ovarian axis (HPO) the major cause of anovulatory infertility is PCOS. Fundamental mechanism in PCOS is elevated or normal, but static level of Estrogen (E2), which through a negative feedback mechanism on HPO axis inhibits adequate release of follicle stimulating hormone (FSH) by the pituitary. As a result, there is an inadequate growth and development of ovarian follicles. In addition, elevated levels of E2 by positive feedback mechanism on HPO axis results in tonic increased state of luteinising hormone (LH) also from pituitary. Therefore, no LH surge occurs which results in anovulation [Fig 1]. According to the four folliculogenesis in PCOS, pre-antral follicle growth is excessive due to intrinsic androgen excess that renders granulose cells hypersensitive to FSH, with consequently excessive AMH expression<sup>[2]</sup>.

The main aim of any ovulation induction drug is to result in mono-follicular development with minimal risk of multiple pregnancies and without any chance of resistance. Clomiphene citrate (CC) had

Fig 1: Mechanism of Anovulation in PCOS

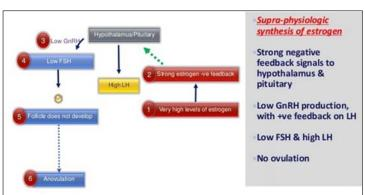
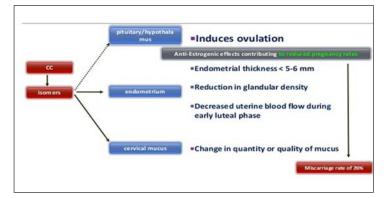


Fig 2: Side effects of Clomiphene Citrate



Dr. Mayoukh Kumar Chakrabortv MBBS, DGO, MD (PGI, Chandigarh)

been the 1st line drug for ovulation initiation over the last five decades. However, about 20-25% of females do not ovulate with CC resulting in its resistance. In these cases gonadotrophins is highly effective but with possibility of multiple pregnancies and ovarian hyperstimulation syndrome (OHSS). However, supra-physiological levels of E2 are an unwelcome side effect with both CC and Gonadotrophins. Elevated E2 levels can lead to asynchrony between the endometrium and maturation of the embryo during the "implantation window" period. Laparoscopic ovarian drilling (LOD) is also advocated as an option in CC-resistant cases, but it requires skill and adequate infrastructure with probable threat of lowering the ovarian reserve by damaging healthy

ovarian tissue.

Clomiphene citrate remains bound with estrogen receptors for 60 days due to its longer half-life. If CC does not result in ovulation, any other ovulation inducing drug cannot be administered during this period. Although CC induces ovulation in 70-85% patients, only about 20-40% patients get pregnant, with a success rate of about 10-20% per treatment cycle. In addition, almost 20-25% anovulatory females are resistant to

CC. Moreover, CC has unfavorable effects on cervical mucous and endometrial thickness because of its anti-estrogenic property<sup>[3]</sup>. Furthermore,

prevalence of miscarriage after CC treatment is around 23.6%. This can be explained by the fact that extended use of CC leads to reduced uterine blood-flow during peri-implantation and luteal phase. Supra-physiological increased serum LH levels, collectively with premature luteinization and high serum E2 state during cycle may result in miscarriage or non-conception [Fia 2].

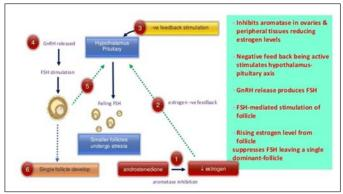
Letrozole is an aromatase inhibitor, which inhibits estrogen synthesis thereby relieving the HPO block and release of pituitary

FSH. This helps to restore ovulation and thereby normal ovulatory cycle. It is a third generation aromatase inhibitor and repress estrogen synthesis by reducina conversion androgens to estrogen. As a result, there is increased secretion of FSH and accumulation of Androgens within ovaries.

Letrozole is currently the 1st line ovulogen in women with PCOS particularly in CC resistant cases. For the activation of folliculogenesis. Letrozole causes temporary inhibition of estrogen synthesis thus allowing increased release of FSH<sup>[4]</sup>. Hypoestrogenic level is fast reversible because of small half-life of Letrozole (45 hours). In addition, there is no anti-estrogenic effect on the endometrium and cervix. Moreover, increase in testosterone level is helpful as it increases follicular sensitivity to gonadotrophin [Fig

A well designed double blind multicenter RCT evaluating Letrozole vs. CC for infertile women with PCOS showed that Letrozole was superior along with better ovulation rate and high live birth rate<sup>[5]</sup>. A meta-analysis of 4999 cycles of ovulation (2455 with Letrozole, 2544 with CC) also revealed high pregnancy rate and live birth in the Letrozole arm[6]. When CC-resistant PCOS women were compared between Letrozole therapy and Laparoscopic Ovarian Drilling (LOD) treatment, the results were very similar between two groups7. Hence, Letrozole could be 1st line treatment in women with PCOS in

Fig 3: Why Letrozole is better



general and definitely for CC resistant cases. Letrozole outcomes are superior due to synchronized follicular and endometrial growth.

A network meta-analysis compared available firstline treatment options for women with PCOS with infertility and found that Letrozole and combined CC - metformin were superior to other ovulation induction medications in terms of clinical pregnancy and that Letrozole resulted in more live births than other interventions, including CC[8].

The recent evidenced based guidelines for PCOS patients, developed by an International collaboration between three partners: Australian CRE-PCOS, ESHRE and ASRM, have suggested pharmacological therapy for ovulation induction in infertile women with PCOS. This evidence based review clearly states that Letrozole should be used as 1st line pharmacological treatment for ovulation induction [Fig 4] to increase ovulation, pregnancy and live birth rates<sup>[9]</sup>.

An individual participant data (IPD) meta-analysis is considered as the gold standard for evidence analysis by providing accurate assessments of outcomes and allows additional analysis of timeto-event outcomes. It also facilitates treatment covariate interaction analyses and therefore offers an opportunity for personalized medicine.

A recent such IPD meta-analysis of infertile women with PCOS showed that Letrozole when compared to CC improved both live birth and clinical pregnancy rates [Fig 5] as well as reduced time-topregnancy [Fig 6].



Fig 4: Algorithm for organization of Infertility in PCOS<sup>9</sup>

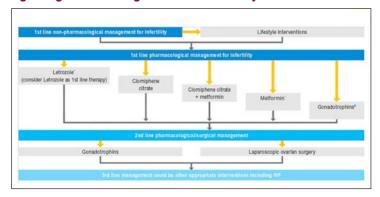


Fig 5: Meta-analyses of Letrozole vs. CC on live birth and clinical pregnancy

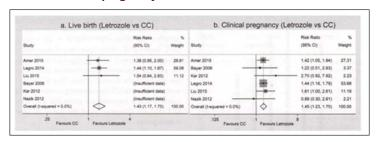
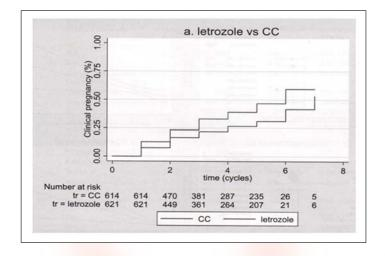


Fig 6: Summary of Kaplan - Meier curve for time-to-event outcome on Letrozole vs. CC



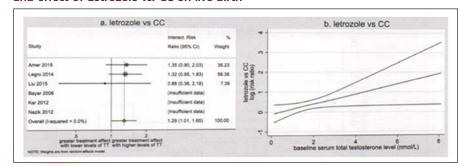
A recent such IPD meta-analysis of infertile women with PCOS showed that Letrozole when compared to CC improved both live birth and clinical pregnancy rates [Fig 5] as well as reduced time-to-pregnancy [Fig 6]. Therefore, it can be recommended as the preferred first-line treatment for women with PCOS and infertility<sup>[10]</sup>. It was also evident that the treatment effects of Letrozole were influenced by baseline serum levels of total testosterone [Fig 7].

Several studies have now concluded that Letrozole improves live birth and clinical pregnancy rates as well as reduces timeto-pregnancy compared to CC alone in infertile women with PCOS. The treatment effects of Letrozole are influenced by baseline serum levels of total testosterone and such findings provide further insights into a personalized approach towards the clinical management of anovulatory infertility related to PCOS and therefore should be confirmed in future studies. Presently Letrozole is the "wonder drug" for ovulation induction in anovulatory PCOS, considering its advantages of mono follicular growth and considerably minimal effect on endometrium. It has also been confirmed that Letrozole is as efficacious as LOD in CC resistant PCOS. Therefore, what can be better than taking an oral medication with minimum side effects for infertile women with PCOS.

#### References

- Balen AH, Morley LC, Misso M, Franks S, Legro RS, Wijeyaratne CN, et al. The management of anovulatory infertility in women with polycystic ovary syndrome: an analysis of the evidence to support the development of global WHO guidance. Hum Reprod Update. 2016; 22(6): 687-708.
- Dewailly D, Robin G, et al. Interactions between androgens, FSH, anti-Mullerian hormone and estradiol during folliculogenesis in the human normal and polycystic ovary. Hum Reprod Update 2016; 22:709-724
- Gadalla MA, Huang S, Wang R, Norman RJ, Abdullah SA, El Saman AM, et al. Effect of clomiphene citrate on endometrial thickness, ovulation, pregnancy and live birth in anovulatory women: systematic review and meta-analysis. Ultrasound Obstet Gynecol. 2018; 51(1): 64-76.
- Mitwally & Casper. Use of an aromatase inhibitor for induction of ovulation in patients with an inadequate response to clomiphene citrate. Fertil Steril 2001; 75: 305-309
- Legro RS et al, Letrozole versus clomiphene for infertility in the polycystic ovary syndrome. N Engl J Med, 2014;371:119-129.
- Roque M, Tostes AC, Valle M, Sampaio M, Geber S. Letrozole versus domiphene citrate in polycystic ovary syndrome: systematic review and meta-analysis. Gynecol Endocrinol. 2015; 31(12): 917-921.
- Gynecol Endocrinol. 2015; 31(12): 917-921. Liu W, Dong S, Li Y, Shi L, Zhou W, Liu Y, Liu J, Ji Y. Randomised control trial comparing Letrozole with laparoscopic ovarian drilling in women with clomiphene citrater-resistant polycystic ovary syndrome. Exp Ther Med. 2015;10:1297-1302.
- syndrome. Exp Ther Med. 2015;10:1297-1302.
  Wang R, Kim BV, van Wely M et al. Treatment strategies for women with WHO group II anovulation: systematic review and network meta-analysis. BMJ 2017; 356; J 138
  Teede HJ, Misso ML, Costello MF, Dokras A, Laven J, Moran L, et al. Recommendations from the international evidence-based guideline for the assessment and management of polycystic ovary syndrome. Hum Reprod. 2018; 33(9): 1602-1618.
- 10 Wang R, Li W, Bordewijk M E et al. First-line ovulation induction for polycystic ovary syndrome: an individual participant data meta-analysis. Hum Reprod Update. 2019; 25: 717-732

Fig 7: Forest plot of interaction between baseline serum, total testosterone level and effect of Letrozole vs. CC on live birth



### Quiz

- 1. You see a 25 year with complaints of acne and irregular periods. She has PCOS. You want to start her on combined oral contraceptive pill for her symptoms. She wants to know the side effects of the treatment. Which of the following describes the risk thromboembolism in combined oral contraceptive pill users.
  - a. 2 per 100 pill years. b. 0.06 per 100 pill years c. 0.2 per 100 pill years d. 20-60 in 100 pill years
- 2. Oral contraceptive pills reduces hyperandrogenism by following mechanisms
  - a. Decreased SHBG
  - b. Decreasing the peripheral conversion of testosterone to DHT
  - c. Inhibiting the gonadotropin secretion
  - d. All of the above

- 3. Metformin, a Biguanide is commonly used in patients with PCOS to manage insulin resistance. The following describes the mechanism of action of metformin
  - a. Decreases hepatic glucose production
  - b. Decreases intestinal glucose glucose
  - c. Improves insulin sensitivity
  - d. All of the above
- 4. Which of the following is true about Cabergoline?
  - a. Has a half life of 6 hours
  - b. Is a Dopamine antagonist
  - c. May cause Parkinsonian side effects
  - d. All of the above

- 5. What is the frequency of a transvaginal ultrasound scan?
  - a. 2 mhz
- b. 15 mhz
- c. 7 mhz
- d. 23 mhz
- 6. Commonest defect with congenital adrenal hyperplasia
- a. 21 hydroxylase deficiency
- b. 11 beta hydroxylase deficiency
- c. Mutation of cytochrome b5
- d. None of the above

#### 7. Flutamide belongs to

- a. 5 alpha reductase inhibitor
- b. Progestin
- c. Anti androgen
- d. Aromatase inhibitor

# Is Progesterone effective in preventing Preterm Labour in multiple pregnancies after assisted reproduction?



Dr. Asha Baxi

The incidence of multiple pregnancies is increasing all over the world because of assisted reproductive technology or spontaneously as a result of numerous risk factors. Incidence of multiple pregnancies in India is reported to be around 1%, attributing to 10% of perinatal mortality.

With ART, the incidence of multifetal gestation goes up significantly. The perinatal risk increases disproportionately with the number of fetus and also monozygosity. IVF is associated with a 2 fold increase in monozygosity compared to natural conception. A meta-analysis of 12 studies concluded that IVF twins are at a higher risk of preterm birth and low birth weight.

Multiple pregnancies, is itself a cause of preterm labour and in IVF twins. It is 23% more when compared to twins conceived naturally. With IVF singletons also there is nearly a two fold increase in preterm birth, which includes elective preterm birth also. Other causes include the underlying cause of infertility, placental dysfunction and infection. In twins, over distention of the uterus may be the cause of preterm labour.

A number of interventions have been tried over the past years to prevent preterm birth, like progesterone, bed rest, prophylactic tocolysis, cerclage etc., but no consistent data is available for preventive strategies in case of multiple pregnancies.

Evidence suggests that myometrial contractions causing preterm labour are caused by the release of inhibitory substances rather than the release of stimulants, in which progesterone plays a major role. Progesterone is released from corpus luteum in early pregnancy until the placenta takes over this function from 7-9 weeks of pregnancy. Progesterone may help in maintaining uterine quiescence in the latter half of pregnancy by limiting the production of stimulatory prostaglandins and inhibiting the expression of contraction- associated protein genes within the myometrium.

Progesterone has been used for prevention of preterm labour (PTL) in various clinical situations. Multiple trials have been done to examine the use of progesterone in various forms for the prevention of PTL. In the earliest RCT dated back to 1975, the authors found a protective effect of 17hydroxy-progesterone(17P) in prolonging the mean duration of pregnancy. In 1990, Professor Marc Keirse reported a significant reduction in the rate of preterm labor, preterm birth with progesterone prophylaxis, but it was still not significant. It was not until the year 2003, that two well designed



**Dr. Sonam Baxi**PhD candidate, General Sir John
Kotelawala Defence University

RCTs were published, which brought back the interest in progestogens.

There is increasing evidence that progesterone supplementation can reduce the rate of spontaneous preterm birth in women with a prior spontaneous preterm birth. Vaginal Progesterone administration has been shown to significantly reduce the rate of spontaneous preterm birth



before 34 weeks in patients with a short cervix (≤15mm) on TVS between 16 to 24 weeks.

There is no evidence on the use of progesterone in women with positive fetal fibronectin. It is also not clear whether 17 hydroxy progesterone (170HP) provides additional benefit to women with cerclage in situ. Women who had a previous episode of acute PTL in same pregnancy, experienced a reduced rate of PTL if they received 17P for the earlier episode.

Data from Cochrane suggests that for women with multiple pregnancies, the administration of progesterone (either IM or vaginal) does not appear to be associated with a reduction in risk of preterm birth or improved neonatal outcomes. They observed that 170HP failed to prevent early preterm birth, even in those twin pregnancies with cervical shortening. In another RCT (Study of Progesterone for the Prevention of Preterm Birth in Twins [STOPPIT]), 500 cases of twin pregnancy were randomized to receive daily vaginal progesterone gel (90 mg) or placebo from 24 weeks through 34 weeks of gestation. The rate of adverse events did not differ between the two groups. This may be due to a different mechanism of action of PTL in multiple pregnancy i.e. excessive uterine stretch, which is different from that in singletons. A recent study showed that progesterone does not inhibit stretch-induced MAPK activation or gene expression in myometrial cells in vitro. In a sub analysis of the PREDICT study, women with twin pregnancies were randomized to daily treatment with progesterone or placebo pessaries from 20-24 weeks until 34 weeks gestation. This population consisted of high-risk pregnancies, defined by the

finding of cervical length ≤ 10<sup>th</sup> centile at 20-24 weeks gestation or history of either spontaneous delivery before 34 weeks or miscarriage after 12 weeks. The primary outcome was delivery before 34 weeks. The study didn't find any significant differences. The PROGESTWIN study reported no difference in the gestational age of patients randomised to receiving placebo or 17-OHP but reported lower neonatal morbidity (19.1% OR 0.53, 95% CI 0.31-0.90; P=0.02) in the 17-OHP group with a significant reduction in respiratory distress syndrome, retinopathy of prematurity and culture-confirmed sepsis.

Optimal progesterone formulation, route of delivery and dose for prevention of PTL has not yet been determined. Synthetic progestins (MPA or norethisterone acetate) are not used for the same. Natural progesterone is available as powders, capsules, gels or injectables, and can be given vaginally orally or by injection. The advantage of vaginal progesterone is its high uterine bioavailability, should be administered daily in the doses of 90 to 400 mg. 17OHP can be given intramuscular in weekly dosing ranging from 25mg to 1000mg. FDA has approved the use of 170HP for use in pregnancy. Micronized progesterone seems to be a superior choice over Dydrogesterone as per a few studies conducted in singleton pregnancies. However; there are no studies in twin pregnancies, conceived with ART.

#### Conclusion

Progesterone has been used to prevent preterm labour for decades. There is no evidence showing effectiveness in preventing preterm labour. However; there are reports demonstrating better neonatal outcomes which may justify the use of 17-OHP. Maybe there are certain other pathways besides uterine over distension through which patients may benefit from the use of progesterone, especially those who have conceived through ART.

#### **Suggested Reading**

- Dodd JM, Grivell RM, OBrien CM, Dowswell T, Deussen AR. Prenatal administration of progestogens for preventing spontaneous preterm birth in women with a multiple pregnancy. Cochrane Database of Systematic Reviews 2017, Issue 10. Art. No.: CD012024. DOI: 10.1002/ 14651858.CD012024.pub2.
- Second trimester cervical length and risk of preterm birth in women with twin gestations treated with 17-al hydroxyprogesterone caproate. Durnwald CP, Momirova V, Rouse DJ, Caritis SN, Peaceman AM, Sciscione A, Varner MW, Malone FD, Mercer BM, Thorp JM Jr, Sorokin Y, Carpenter MW, Lo J, Ramin SM, Harper M, Spong CY, Eunice Kennedy Shriver National Institute of Child Health and Human Development Maternal-Fetal Medicine Units Network. J Matern Fetal Neonatal Med. 2010 Dec; 23(12):1360-4.
- Progesterone for the prevention of preterm birth in twin pregnancy (STOPPIT): a randomised, double-blind, placebocontrolled study and meta-analysis.Norman JE, Mackenzie F, Owen P, Mactier H, Hanretty K, Cooper S, Calder A, Mires G, Danielian P, Sturgiss S, MacLennan G, Tydeman G, Thornton S, Martin B, Thornton JG, Neilson JP, Norrie J Lancet. 2009 Jun 13; 373(9680):2034-40.
- 4. Norwitz ER, Caughey AB. Progesterone supplementation and the prevention of preterm birth. Rev Obstet Gynecol. 2011;4(2):60-72
- 5. Norman JE, Bennett P (2017) Preterm birth prevention-Time to PROGRESS beyond progesterone. PLoS Med 14(9):



### Validated Screening Tools for assessing Emotional Wellbeing in PCOS Patients

The physical challenges faced by girls and women affected by PCOS are known to have an impact on their emotional wellbeing as well. In order to give an all encompassing treatment to our patients we not only need to assess their physical ailments, but also the emotional changes that the patient undergoes due to having such a complicated illness such as PCOS.

The recent International evidence – based guidelines for assessment and management of PCOS released in 2018 have recommended certain screening tools to assess the emotional wellbeing of PCOS patients. These are tools which the physician can use in his clinical practice to screen PCOS patients for conditions like Anxiety,

Depression and Eating Disorders. If you wish to assess your patient anxiety levels and depression status or the presence of an eating disorder, you could evaluate your PCOS patients with the below given tools. Below mentioned are the links from where soft copies of these tools are readily available for you to use in your daily practice.

### 0

### Tool for Assessing General Anxiety Disorder

Over the last two weeks, how often have you been bothered by the following problems?	Not at all	Several days	More than half the days	Nearly every day
Feeling nervous, anxious, or on edge	0	1	2	3
Not being able to stop or control worrying	0	1	2	3
Worrying too much about different things	0	1	2	3
Trouble relaxing	0	1	2	3
Being so restless that it is hard to sit still	0	1	2	3
Becoming easily annoyed or irritable	0	1	2	3
Feeling afraid, as if something awful might happen	0	1	2	3
Column totals	+	+	+	+

Total score

If you checked any problems, how difficult have they made it for you to do your work, take care of things at home, or get along with other people?

Not difficult at all	Somewhat difficult
Very difficult	Extremely difficult

Source: Primary Care Evaluation of Mental Disorders Patient Health Questionnaire (PRIME-MD-PHQ). The PHQ was developed by Drs. Robert L. Spitzer, Janet B.W. Williams, Kurt Kroenke, and colleagues. For research information, contact Dr. Spitzer at ris8@columbia.edu. PRIME-MD® is a trademark of Pfizer Inc. Copyright© 1999 Pfizer Inc. All rights reserved. Reproduced with permission

### Scoring for Anxiety Severity

This is calculated by assigning scores of 0, 1, 2, and 3 to the response categories, respectively, of "not at all," "several days," "more than half the days," and "nearly every day." GAD-7 total score for the seven items ranges from 0 to 21.

0-4 : minimal anxiety5-9 : mild anxiety10-14 : moderate anxiety15-21 : severe anxiety

### Download a copy of this tool from:

https://adaa.org/sites/default/files/GAD-7\_Anxiety-updated\_0.pdf

Source: Primary Care Evaluation of Mental Disorders Patient Health Questionnaire (PRIME-MD-PHQ). The PHQ was developed by Drs. Robert L. Spitzer, Janet B.W. Williams, Kurt Kroenke, and colleagues

Spitzer, Robert L.; Kroenke, Kurt; Williams, Janet B.W.; Löwe, Bernd (22 May 2006). "A brief measure for assessing generalized anxiety disorder: The GAD-7". Archives of Internal Medicine. 166 (10): 1092–7. doi:10.1001/archinte.166.10.1092. PMID 16717171.



### SCOFF Screening Tool for Eating Disorders

These questions may be used to explore the possibility of whether someone might be experiencing an eating disorder. The tool is not intended for making a diagnosis, however highlights those who may require further investigation.

- 1. Do you ever make yourself sick (vomit) because you feel uncomfortably full?
- 2. Do you worry you have lost control over how much you
- 3. Have you recently lost more than one stone (approx 6 Kg) in a three month period?
- 4. Do you believe yourself to be fat when others say you are too thin?
- 5. Would you say that food dominates your life?

Each positive response (yes) is given 1 point. A score of 2 or more indicates a possible eating disorder and warrants further exploration.

Luck, A.J., Morgan, J.F., Reid, F., O'Brien, A., Brunton, J., Price, C., Perry, L., Lacey, J.H. (2002), 'The SCOFF questionnaire and clinical interview for eating disorders in general practice: comparative study', British Medical Journal, 325,7367, 755 - 756.

#### Download a copy of this tool from: http://www.cedd.org.au/hne/other/scoff\_questionnaire.pdf

Source: Luck, A.J., Morgan, J.F., Reid, F., O'Brien, A., Brunton, J., Price, C., Perry, L., Lacey, J.H. (2002), 'The SCOFF questionnaire and clinical interview for eating disorders in general practice: comparative study', British Medical Journal, 325,7367, 755 - 756.



### **Tool for Screening Depression** Patient Health Questionnaire (PHQ-9)

Name

Over that last 2 weeks, how often have been bothered by any of the following problems? (use P to indicated your answer)

	Not at all	Several days	More than half the days	Nearly every day
1. Little interest or pleasure in doing things				
2. Feeling down, depressed, or hopeless				
3. Trouble falling or staying a sleep, or sleeping too much				
4. Feeling tired or having little energy				
5. Poor appetite or overeating				
Feeling bad about yourself or that you are a failure or have let yourself or your family down				
<ol> <li>Trouble concentrating on things, such as reading the newspaper or watching television</li> </ol>				
8. Moving or speaking so slowly that other people could have noticed. Or the opposite - being so figety or restless that have been moving around a lot more than usual				
9. Thoughts that you would be better off dead, or of hurting yourself				
	Add columns	+	+	

(Healthcare professional: for interpretation TOTAL of TOTAL, please refer to accompanying

If you checked off any problems, how difficult have these problems made it for you to do your work, take care of things at home, or get along with other people?

Very difficult

Extremely difficult

#### How to interprate PHQ-9 Patient Depression Questionnaire

- For initial diagnosis:
  1. Patient completes PHQ-9 Quick Depression Assessment.
- 2. If there are at least 4 P in the shaded section (including Questions #1 and #2), consider a depressive disorder. Add score to determine severity.

#### Consider Major Depressive Disorder

- if there are at least 5P in the shaded section (one of which corresponds to Question #1 or #2) Consider Other Depressive Disorder
- if there are 2-4 P in the shaded section (one of which corresponds to Question #1 or #2)

Note: Since the questionnaire relies on patient self-report, all responses should be verified by the clinician, and a definitive diagnosis is made on clinical grounds taking into account how well the patient understood the questionnaire, as well as other relevant information from the

Diagnoses of Major Depressive Disorder or Other Depressive Disorder also require impairment of social, occupational, or other important areas of functioning (Question #10) and ruling out normal bereavement, a history of a Manic Episode (Bipolar Disorder), and a physical disorder, medication, or other drug as the biological cause of the depressive symptoms.

#### To monitor severity over time for newly diagnosed patients or patients in current treatment for depression:

- 1. Patients may complete questionnaires at baseline and at regular intervals (eg, every 2 weeks) at home and bring them in at their next appointment for scoring or they may complete the questionnaire during each scheduled appointment.
- 2. Add up Ps by column. For every P: Several days = 1 More than half the days = 2 Nearly every day = 3
- 3. Add together column scores to get a TOTAL score.
- 4. Refer to the accompanying PHQ-9 Scoring Box to interpret the TOTAL score.
- 5. Results may be included in patient files to assist you in setting up a treatment goal, determining degree of response, as well as guiding treatment intervention.

#### Scoring: add up all checked boxes on PHQ-9

For every P Not at all = 0; Several days = 1; More than half the days = 2; Nearly every day = 3

### Interpretation of Total Score

Total Score	Depression Severity	Total Score	Depression Severity
1-4	Minimal depression	5-9	Mild depression
10-14	Moderate depression	15-19	Moderately severe depression
20-27	Severe depression		

PHQ9 Copyright © Pfizer Inc. All rights reserved. Reproduced with permission. PRIME-MD ® is a trademark of Pfizer Inc

### Download a copy of this tool from:

https://www.uspreventiveservicestaskforce.org/Home/GetFileByID/218

Source: The PHQ-9 is adapted from the Primary Care Evaluation of Mental Disorders (PRIME-MD) developed by Drs. Robert L. Spitzer, Janet B.W. Williams, Kurt Kroenke and colleagues with an educational grant from Pfizer Inc. For research information, contact Dr. Spitzer (link at rls@columbia.edu). No permission is required to reproduce, translate, display or distribute the Patient Health Questionnaire (PHQ)



In collaboration with The International Society of **Gynecological Endocrinology (ISGE)** 



### **MESSAGE**



Dr. Duru Shah **Founder President PCOS Society of** 

Dear Friends & Colleagues,

PCOS - Where are its beginnings? In the womb of her mother, or during her childhood, or when she reaches puberty or through her adolescence? Let's learn all about how to prevent and how to manage PCOS in our young, so that we can offer them a better quality of life in future.

Announcing a brilliant focused PCOS Online Course on "Puberty and Adolescence in PCOS". Join us in a fantastic "Online ISGRE Course" by the "International Society of Gynecological Endocrinology (ISGE)" in collaboration with the "PCOS Society of India"

The Online ISGRE Course will be a set of video presentations by the team led by Prof. Andrea Genazzani, including Prof. Alessandro Genazzani, Prof. Sarah Berga and Prof. Charles Sultan. All participating delegates will receive a Certificate from the ISGE. I am delighted to let you know that the Course is one of the first Certified Courses to be held on this subject.

Coming Soon!!

For further details visit our website www.pcosindia.org

Own Phal

Dr. Duru Shah

Founder President, PCOS Society of India

### MEET OUR INTERNATIONAL FACULTY







Italy

Prof. Andrea Genazzani Prof. Alessandro Genazzani Prof. Sarah L. Berga Italy

**USA** 



Prof. Charles Sultan France

#### ONLINE ISGRE COURSE (CERTIFIED BY ISGE) THE INTERNATIONAL SCHOOL OF GYNECOLOGICAL AND REPRODUCTIVE ENDOCRINOLOGY (ISGRE)

Variable Clinical expression of Adolescent PCOS

- Risk factors for the Development of
- Adolescent PCOS
- Metabolic impairment of Adolescent PCOS: New integrative therapeutic strategies

PCOS as a Metabolic and Neuroendocrine

- The Brain Phenotype in PCOS Clinical implications
- Thyroid, Adrenal and Prolactin impairments and abnormal Ovarian Function
- A critical Appraisal of infertility treatment for PCOS
- PCOS impairments and co-morbidities: Impact on Pregnancy, Menopause and Ageing



Andrea Genazzani

Sarah Berga

**Charles Sultan** 

Alessandro Genazzani

Sarah Berga

Andrea Genazzani

REGISTER ON WWW.PCOSINDIA.ORG



## 5<sup>th</sup> International Annual Conference of the PCOS Society of India



## 7<sup>th</sup>-9<sup>th</sup> August 2020

## Venue ITC Gardenia, Bengaluru

#### Dear Friends and Colleagues,

Greetings from "The PCOS Society of India!"

It gives us great pleasure in inviting you to participate in the forthcoming 5<sup>th</sup> International Conference "PCOS-Best Options for Best Outcomes" organized by "The PCOS Society of India" to be held in Bengaluru on 7<sup>th</sup>, 8<sup>th</sup> and 9<sup>th</sup> August 2020.

The Conference will be preceded by 4 Pre-Congress Workshops on Friday, the 7<sup>th</sup> of August 2020 focussing on important issues affecting PCOS women. The Conference will be held on the 8<sup>th</sup> & 9<sup>th</sup> of August and will deliberate on Practice Pathways in PCOS in all walks of life of a woman. It will be a state of the art meeting which will incorporate the latest advances and evidence based data with special emphasis on the challenges in the Indian context.

This Meeting will provide a platform for clinicians to exchange information and multidisciplinary treatment strategies in PCOS. Eminent International and National speakers from different disciplines of Medicine who manage PCOS patients, will be invited to add a lot of value to the understanding of this very complicated Syndrome.

We look forward to a fantastic experience of learning and translating our knowledge into clinical practice.

We look forward to seeing you in beautiful Bengaluru.





**Dr. Duru Shah**Congress President



meatil

**Dr. Madhuri Pati**Organizing Chairperson

### Day 1 – 7<sup>th</sup> August, 2020 – Pre-congress Workshops

Time	Hall A	Hall B
10.00 am-2.00 pm	Workshop 1 Ovulation Induction in PCOS - Overcoming Challenges	Workshop 2 Healthy Living – Conquering PCOS
Session 1	Better Pretreatment	Impact of nutrition, diet and environment in PCOS – Scientific Evidence
10.00 am	Impact of treatment in the prestimulation phase	Risk factors for obesity & preventing obesity
10.15 am	Case Presentation and Discussion	Eating disorders in PCOS
10.30 am	Optimizing Ovulation Induction Protocol	Preventing PCOS in the next generation
10.45 am	Case Presentation and Discussion	Discussion
11.00-11.30 am	Coffee Break	
Session 2	Better Stimulation	From Research to Implementation
11.30 am	Poor response to ovulation induction – How should it be addressed?	Intermittent fasting in PCOS – A logical intervention
11.45 am	Case Presentation and Discussion	Role of Nutraceuticals in diet
12.00 noon	Versatility of LH activity for COH in high responders	The Ideal PCOS diet
12.15 pm	Case Presentation and Discussion	Discussion
Session 3	Better Luteal Phase Support	Approach to fitness for PCOS
12.30 pm	Individualized Luteal Phase Support (ILPS)	Yoga in PCOS
12.45 pm	Case Presentation and Discussion	Weight loss in obese PCOS
1.00 pm	The impact of adjuvant treatments in luteal phase	Strength training in lean PCOS
1.15 pm	Case Presentation and Discussion	Discussion
1.30 pm	Open House	Open House
2.00-3.00 pm	Lunch and Visit to Trade Exhibition	on
3.00 – 7.00 pm	Workshop 3	Workshop 4
	Improving pregnancy success in PCOS	Tackling the Pregnant PCOS
Session 1	Increasing efficiency and preventing complications	Common Pregnancy Problems
3.00 pm	Ovarian drilling – Current evidence	Are PCOS patients more prone to
	Current evidence	early pregnancy loss?
3.15 pm	Case Presentation and Discussion	Is there an ideal nutrition and weight gain in PCOS pregnancy?
3.15 pm 3.30 pm		Is there an ideal nutrition and
·	Case Presentation and Discussion  COS in hypogonadotropic	Is there an ideal nutrition and weight gain in PCOS pregnancy? Pregnancy after gastric bypass: Are there any surgery related
3.30 pm	Case Presentation and Discussion  COS in hypogonadotropic hypogonadism with PCOM	Is there an ideal nutrition and weight gain in PCOS pregnancy? Pregnancy after gastric bypass: Are there any surgery related complications to the fetus?
3.30 pm 3.45 pm	Case Presentation and Discussion  COS in hypogonadotropic hypogonadism with PCOM  Case Presentation & Discussion	Is there an ideal nutrition and weight gain in PCOS pregnancy? Pregnancy after gastric bypass: Are there any surgery related complications to the fetus?
3.30 pm 3.45 pm 4.00 – 4.30 pm	Case Presentation and Discussion  COS in hypogonadotropic hypogonadism with PCOM  Case Presentation & Discussion  Coffee Break	Is there an ideal nutrition and weight gain in PCOS pregnancy? Pregnancy after gastric bypass: Are there any surgery related complications to the fetus? Discussion  Gestational diabetes mellitus
3.30 pm  3.45 pm  4.00 – 4.30 pm  Session 2	Case Presentation and Discussion  COS in hypogonadotropic hypogonadism with PCOM  Case Presentation & Discussion  Coffee Break  Optimizing Outcomes  Factors affecting ART success:	Is there an ideal nutrition and weight gain in PCOS pregnancy? Pregnancy after gastric bypass: Are there any surgery related complications to the fetus?  Discussion  Gestational diabetes mellitus (GDM)
3.30 pm  3.45 pm  4.00 – 4.30 pm  Session 2  4.30 pm	Case Presentation and Discussion  COS in hypogonadotropic hypogonadism with PCOM  Case Presentation & Discussion  Coffee Break  Optimizing Outcomes  Factors affecting ART success: Obesity, androgens, insulin, LH	Is there an ideal nutrition and weight gain in PCOS pregnancy?  Pregnancy after gastric bypass: Are there any surgery related complications to the fetus?  Discussion  Gestational diabetes mellitus (GDM)  Diagnosis  Continuous glucose monitoring: A new tool for diabetes
3.30 pm  3.45 pm  4.00 – 4.30 pm  Session 2  4.30 pm  4.45 pm	Case Presentation and Discussion  COS in hypogonadotropic hypogonadism with PCOM  Case Presentation & Discussion  Coffee Break  Optimizing Outcomes  Factors affecting ART success: Obesity, androgens, insulin, LH  Case Presentation and Discussion  PCOS & ART – Preventing	Is there an ideal nutrition and weight gain in PCOS pregnancy? Pregnancy after gastric bypass: Are there any surgery related complications to the fetus?  Discussion  Gestational diabetes mellitus (GDM)  Diagnosis  Continuous glucose monitoring: A new tool for diabetes in pregnancy Insulin management made
3.30 pm  3.45 pm  4.00 – 4.30 pm  Session 2  4.30 pm  4.45 pm  5.00 pm	Case Presentation and Discussion  COS in hypogonadotropic hypogonadism with PCOM  Case Presentation & Discussion  Coffee Break  Optimizing Outcomes  Factors affecting ART success: Obesity, androgens, insulin, LH  Case Presentation and Discussion  PCOS & ART – Preventing Complications	Is there an ideal nutrition and weight gain in PCOS pregnancy? Pregnancy after gastric bypass: Are there any surgery related complications to the fetus?  Discussion  Gestational diabetes mellitus (GDM)  Diagnosis  Continuous glucose monitoring: A new tool for diabetes in pregnancy Insulin management made simple in pregnancy
3.30 pm  3.45 pm  4.00 – 4.30 pm  Session 2  4.30 pm  4.45 pm  5.00 pm  5.15 pm	Case Presentation and Discussion  COS in hypogonadotropic hypogonadism with PCOM  Case Presentation & Discussion  Coffee Break  Optimizing Outcomes  Factors affecting ART success: Obesity, androgens, insulin, LH  Case Presentation and Discussion  PCOS & ART – Preventing Complications  Case Presentation & Discussion	Is there an ideal nutrition and weight gain in PCOS pregnancy? Pregnancy after gastric bypass: Are there any surgery related complications to the fetus?  Discussion  Gestational diabetes mellitus (GDM)  Diagnosis  Continuous glucose monitoring: A new tool for diabetes in pregnancy Insulin management made simple in pregnancy  Discussion
3.30 pm  3.45 pm  4.00 – 4.30 pm  Session 2  4.30 pm  4.45 pm  5.00 pm  5.15 pm  Session 3	Case Presentation and Discussion  COS in hypogonadotropic hypogonadism with PCOM  Case Presentation & Discussion  Coffee Break  Optimizing Outcomes  Factors affecting ART success: Obesity, androgens, insulin, LH  Case Presentation and Discussion  PCOS & ART – Preventing Complications  Case Presentation & Discussion  Improving LBR	Is there an ideal nutrition and weight gain in PCOS pregnancy?  Pregnancy after gastric bypass: Are there any surgery related complications to the fetus?  Discussion  Gestational diabetes mellitus (GDM)  Diagnosis  Continuous glucose monitoring: A new tool for diabetes in pregnancy Insulin management made simple in pregnancy  Discussion  Near Term and Post Delivery  Pregnancy Induced Hypertension
3.30 pm  3.45 pm  4.00 – 4.30 pm  Session 2  4.30 pm  4.45 pm  5.00 pm  5.15 pm  Session 3  5.30 pm	Case Presentation and Discussion  COS in hypogonadotropic hypogonadism with PCOM  Case Presentation & Discussion  Coffee Break  Optimizing Outcomes  Factors affecting ART success: Obesity, androgens, insulin, LH  Case Presentation and Discussion  PCOS & ART – Preventing Complications  Case Presentation & Discussion  Improving LBR  Factors affecting implantation	Is there an ideal nutrition and weight gain in PCOS pregnancy? Pregnancy after gastric bypass: Are there any surgery related complications to the fetus?  Discussion  Gestational diabetes mellitus (GDM)  Diagnosis  Continuous glucose monitoring: A new tool for diabetes in pregnancy Insulin management made simple in pregnancy Discussion  Near Term and Post Delivery  Pregnancy Induced Hypertension (PIH) in PCOS
3.30 pm  3.45 pm  4.00 – 4.30 pm  Session 2  4.30 pm  4.45 pm  5.00 pm  5.15 pm  Session 3  5.30 pm	Case Presentation and Discussion  COS in hypogonadotropic hypogonadism with PCOM  Case Presentation & Discussion  Coffee Break  Optimizing Outcomes  Factors affecting ART success: Obesity, androgens, insulin, LH  Case Presentation and Discussion  PCOS & ART – Preventing Complications  Case Presentation & Discussion  Improving LBR  Factors affecting implantation  Case Presentation and Discussion  Overcoming Implantation failure –	Is there an ideal nutrition and weight gain in PCOS pregnancy? Pregnancy after gastric bypass: Are there any surgery related complications to the fetus?  Discussion  Gestational diabetes mellitus (GDM)  Diagnosis  Continuous glucose monitoring: A new tool for diabetes in pregnancy Insulin management made simple in pregnancy Discussion  Near Term and Post Delivery Pregnancy Induced Hypertension (PIH) in PCOS Intra-partum Management of PIH
3.30 pm  3.45 pm  4.00 – 4.30 pm  Session 2  4.30 pm  4.45 pm  5.00 pm  5.15 pm  Session 3  5.30 pm  5.45 pm  6.00 pm	Case Presentation and Discussion  COS in hypogonadotropic hypogonadism with PCOM  Case Presentation & Discussion  Coffee Break  Optimizing Outcomes  Factors affecting ART success: Obesity, androgens, insulin, LH  Case Presentation and Discussion  PCOS & ART – Preventing Complications  Case Presentation & Discussion  Improving LBR  Factors affecting implantation  Case Presentation and Discussion  Overcoming Implantation failure – Freeze all Policy	Is there an ideal nutrition and weight gain in PCOS pregnancy? Pregnancy after gastric bypass: Are there any surgery related complications to the fetus?  Discussion  Gestational diabetes mellitus (GDM)  Diagnosis  Continuous glucose monitoring: A new tool for diabetes in pregnancy Insulin management made simple in pregnancy  Discussion  Near Term and Post Delivery  Pregnancy Induced Hypertension (PIH) in PCOS  Intra-partum Management of PIH Post-partum Management of PIH
3.30 pm  3.45 pm  4.00 – 4.30 pm  Session 2  4.30 pm  4.45 pm  5.00 pm  5.15 pm  Session 3  5.30 pm  5.45 pm  6.00 pm  6.15 pm	Case Presentation and Discussion  COS in hypogonadotropic hypogonadism with PCOM  Case Presentation & Discussion  Coffee Break  Optimizing Outcomes  Factors affecting ART success: Obesity, androgens, insulin, LH  Case Presentation and Discussion  PCOS & ART – Preventing Complications  Case Presentation & Discussion  Improving LBR  Factors affecting implantation  Case Presentation and Discussion  Overcoming Implantation failure – Freeze all Policy  Case Presentation & Discussion	Is there an ideal nutrition and weight gain in PCOS pregnancy? Pregnancy after gastric bypass: Are there any surgery related complications to the fetus?  Discussion  Gestational diabetes mellitus (GDM)  Diagnosis  Continuous glucose monitoring: A new tool for diabetes in pregnancy Insulin management made simple in pregnancy Discussion  Near Term and Post Delivery Pregnancy Induced Hypertension (PIH) in PCOS Intra-partum Management of PIH Post-partum Management of PIH Neonatal Management of GDM and PIH
3.30 pm  3.45 pm  4.00 – 4.30 pm  Session 2  4.30 pm  4.45 pm  5.00 pm  5.15 pm  Session 3  5.30 pm  6.45 pm  6.00 pm  6.15 pm  6.30 pm	Case Presentation and Discussion  COS in hypogonadotropic hypogonadism with PCOM  Case Presentation & Discussion  Coffee Break  Optimizing Outcomes  Factors affecting ART success: Obesity, androgens, insulin, LH  Case Presentation and Discussion  PCOS & ART – Preventing Complications  Case Presentation & Discussion  Improving LBR  Factors affecting implantation  Case Presentation and Discussion  Overcoming Implantation failure – Freeze all Policy  Case Presentation & Discussion  PCOS and clinical pregnancy loss	Is there an ideal nutrition and weight gain in PCOS pregnancy? Pregnancy after gastric bypass: Are there any surgery related complications to the fetus?  Discussion  Gestational diabetes mellitus (GDM)  Diagnosis  Continuous glucose monitoring: A new tool for diabetes in pregnancy Insulin management made simple in pregnancy Discussion  Near Term and Post Delivery Pregnancy Induced Hypertension (PIH) in PCOS Intra-partum Management of PIH Post-partum Management of PIH Neonatal Management of GDM and PIH

### Day 2 - Saturday 8th August 2020

Sessions	Time	Topic
Session 1	9.30-11.00 am	Role of "AMH"
	9.30 am	PCOM Check: A Novel Approach to Diagnose Women with PCOS  - Dr. Ajay Kumar
	9.50 am	Role of AMH in assessing hyperandrogenemia  - Prof. Elisabet-Stener-Victorin
	10.10 am	Discussion
	10.30 am	Keynote address –
		Role of AMH in predicting fertility outcome in PCOS women  - Prof. Anuja Dokras
	11.00-11.30 am	Coffee Break
	11.30-12.30 pm	Inauguration
Session 2	12.30 pm	Keynote address
		Does PCOS begin in the fetus?  Prof. Elisabet Stener-Victorin
	1.00-2.00 pm	Lunch and Visit to Trade Exhibition
Session 3	2.00-3.00 pm	Treatment of Cosmetic Issues
	2.00 pm	Acne
	2.15 pm	Alopecia
	2.30 pm	Acanthosis nigrica <mark>ns and skin tag</mark> s
	2.45 pm	Discussion
Session 4	3.00-4.30 pm	Dealing with co-morbidities in PCOS
	3.00 pm	Significance of "fatty Liver"
	3.15 pm	Assessing Cardiovascular risks
	3.30 pm	Sleep Apnea – often forgotten
	3.45 pm	Hyperandrogenic PCOS and increased libido
	4.00 pm	Discussion
	4.30-5.00 pm	Coffee Break
	5.00-6.00 pm	Live Quiz
	6.00-7.00 pm	Annual General Body Meeting
	6.00-7.00 pm 7.00-8.30 pm	Annual General Body Meeting  Posters

### Day 3 - Sunday 9th August, 2020

Sessions	Time	Topic
Session 5	8.00-9.00 am	Invited Papers selected from posters received
Session 6	9.00-10.30 am	PCOS beyond Menopause
	9.15 am	Endometrial hyperplasia
	9.30 am	Post-menopausal hormone therapy in PCOS – A safe choice?
	9.45 am	Androgenic influence on female bone, a complex issue
	10.00 am	Discussion
Session 7	10.30 am	Keynote address –
		Is hirsutism a marker of metabolic ysfunction?  – Dr. Ricardo Azziz
	11.00-11.30 am	Coffee Break
Session 8	11.30-12.30 pm	Endocrine disorders and PCOS
	11.30 am	Hypothyroidism and PCOS: a common combination
	11.50 am	PCOS and Non-Classical Congenital Adrenal Hyperplasia: distinctions and commonalities
	12.10 pm	Hyperprolactinemia and PCOS: Is evaluation warranted
	12.30 pm	Discussion
Session 9	12.30-1.30 pm	Medications in PCOS
	12.30 pm	Metformin
	12.45 pm	Inositols
	1.00 pm	Anti-obesity drugs: Past, present and future
	1.15 pm	Discussion
	1.30 pm	Lucky Draw and Valedictory
	2.00 pm	Lunch and Visit to Trade Exhibition

In view of the current COVID-19 situation, the conference may be postponed to a later date.

### **International Faculty**



**Prof. Elisabet-Stener-Victorin** 

- Professor in Reproductive Physiology at Karolinska Institute, Sweden
- President of the Androgen Excess and PCOS Society (AE-PCOS)



**Dr. Ricardo Azziz** 

- MD, MPH, MBA
- Currently CEO, the American Society for Reproductive Medicine (ASRM) Founding
- Executive Director of the Androgen Excess and PCOS Society (AE-PCOS)



**Prof. Anuja Dokras** MD, PhD

- Professor of Obstetrics and Gynecology at the Hospital of the University of Pennsylvania
- Director-at-Large of the Androgen Excess and PCOS Society (AE-PCOS)



**Dr. Ajay Kumar** 

- Director Operations at Ansh Labs, Houston, Texas, USA
- PhD in Enzyme Catalyzed Polymerization, University of Massachusetts Lowell

REGISTRATION FORM ON PAGE NO 11 VISIT OUR WEBSITE WWW.PCOSINDIA.ORG/UPCOMING\_EVENTS

From Preconception Pregnancy to Lactation,



The High Potency Calcium with Extraordinary Power of Vitamin D. & Active Form of Vitamin D.

In PCOS Patients.

L-Carnitine in the Purest Form



The Metabolic Energizer

For Prevention of Preterm Birth & Threatened Abortion,

**Unipr**gestin

**Universally Trusted Gold Standard Pregnancy Protector** 

In Pcos Management,



Efficiency in Deficiency with Better



In Obese PCOS patients with BMI>29\* give her the Double Strength to get going with life

MI 1.1gm, DCI:27.6 mg, Chromium Picolinate & Vitamin D tab

### **Double Strength for Effective Action in Obese PCOS**

- Higher dose in women with PCOS results in better fertilization rates and better embryo quality
- Myoinosiol 2gm daily ensures weight loss, resulting in a significant reduction of BMI<sup>2</sup>
- Compared to metformin, pregnancy rates is equivalent or even superior with high dose MI+DCI<sup>3</sup>

\*A Misra et al, JAPI Ÿ VOL. 57 Ÿ FEBRUARY 2009 Vittorio Unfer, et al, International Journal of Endocrinology, Volume 2016 1. Hormone Molecular Biology and Clinical Investigation. 2018; 20170067 2. ALESSANDRO D. GENAZZAMI et al. Gynecological Endocrinology, 2012; 28(12): 969–973 (2) 3. Evidence Based Women's Health Journal 2015, 5:61–66 (3)

